

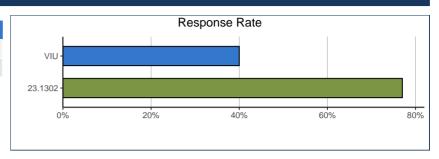
B.C. Baccalaureate Outcomes 2023 Survey of 2021 Baccalaureate Graduates

VIU 23.1302

Detailed Summary of Survey Results Vancouver Island University 23.1302: English creative writing

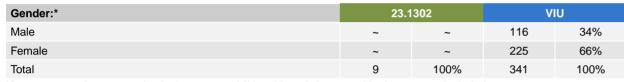
RESPONSE RATE

Survey Response Rate:	23.1302		VIU	
Baccalaureate Graduates Survey Cohort	13	100%	872	100%
Survey Respondents and Response Rate	10	77%	349	40%

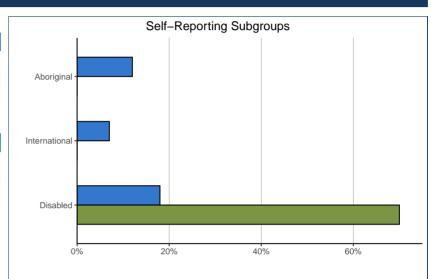


DEMOGRAPHIC INFORMATION

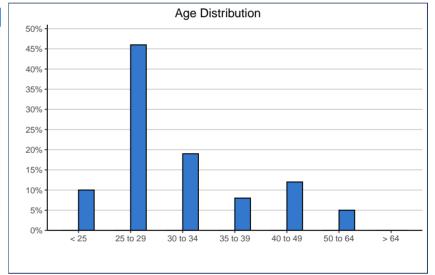
Self-Reporting Subgroups:	23.1302		VIU	
Disabled	7	70%	60	18%
International	0	0%	25	7%
Aboriginal	~	~	39	12%



^{*}Due to zero or low counts, institution-reported "Non-binary" demographic data are not included.



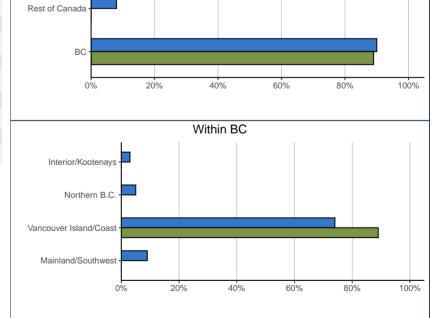
Age (at time of survey):	23.1302		VIU	
< 25	0	0%	34	10%
25 to 29	~	~	160	46%
30 to 34	~	~	67	19%
35 to 39	~	~	28	8%
40 to 49	~	~	41	12%
50 to 64	~	~	19	5%
> 64	0	0%	0	0%
Total	10	100%	349	100%
Median Age	36		28	
Average (mean) Age	36		32	




Place of Residence

USA

Place of Residence (at time of survey):	23.1302		VIU	
BC - Mainland/Southwest	0	0%	27	9%
BC - Vancouver Island/Coast	8	89%	230	74%
BC – Northern B.C.	0	0%	14	5%
BC – Interior/Kootenays	0	0%	10	3%
BC Subtotal	8	89%	281	90%
Canada – Alberta	0	0%	9	3%
Canada – Ontario	0	0%	~	~
Canada – Other	0	0%	14	5%
U.S.A.	~	~	~	~
Non-BC Subtotal	~	~	30	10%
Total	~	~	311	100%





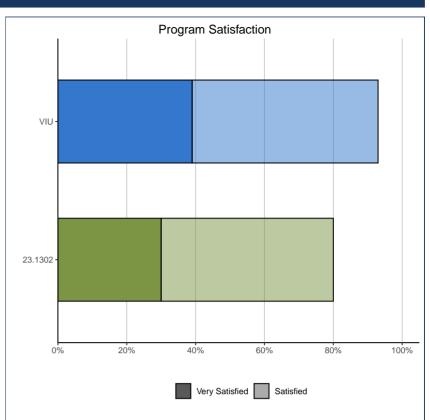


EDUCATION EVALUATION AND SKILL DEVELOPMENT

Program Satisfaction:	23.1302		VIU	
Very Satisfied	3	30%	136	39%
Satisfied	5	50%	187	54%
Dissatisfied	1	10%	20	6%
Very Dissatisfied	1	10%	4	1%
Total	10	100%	347	100%

Usefulness of Knowledge, Skills, and Abilities Acquired during Program in Work:	23	23.1302		IU
Very Useful	1	17%	151	50%
Somewhat Useful	4	67%	122	40%
Not Very Useful	1	17%	22	7%
Not at All Useful	0	0%	7	2%
Total	6	100%	302	100%

Took upgrading, access, bridging, or other preparatory courses during or prior to studies:	23.1302		VIU	
Yes	1	10%	62	18%
No	9	90%	281	82%



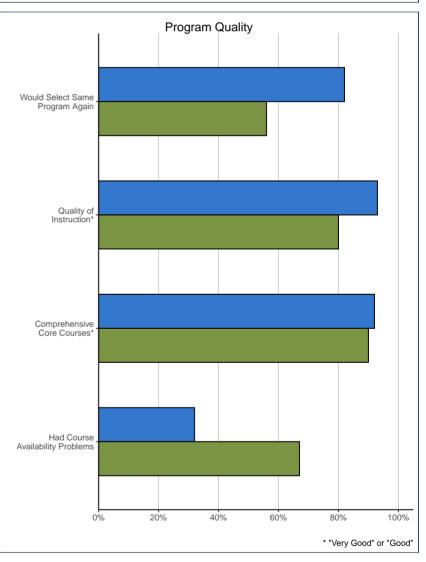
Would select the same program again:	23.1302		VIU	
Yes	5	56%	249	82%
No	4	44%	56	18%


Quality of Instruction:	23.	23.1302		VIU	
Very Good	6	60%	140	40%	
Good	2	20%	183	53%	
Poor	2	20%	22	6%	
Very Poor	0	0%	1	0%	
Total	10	100%	346	100%	

Comprehensiveness of Core Courses:	23.	1302	V	IU
Very Good	3	30%	117	34%
Good	6	60%	201	58%
Poor	1	10%	21	6%
Very Poor	0	0%	5	1%
Total	10	100%	344	100%

Course Availability:	23.1	302	V	IU
Encountered course availability problems	6	67%	110	32%

Financial Constraints:	23.1302		VIU	
Had to interrupt studies for financial reasons	1	10%	48	14%
Had to take program part-time for financial reasons	4	44%	66	20%

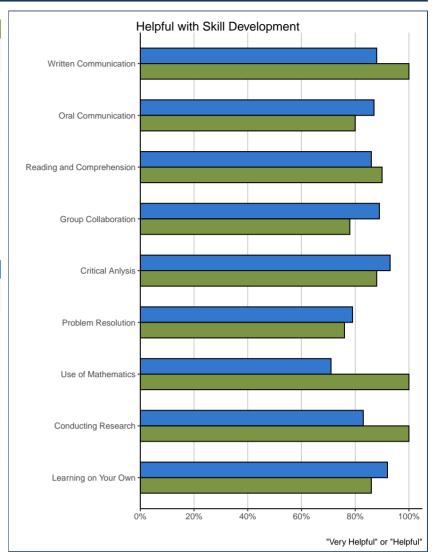




SKILL DEVELOPMENT

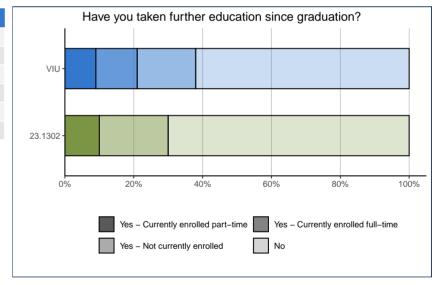
			23.1302		
Skill Development: How helpful was institution?	Very Helpful	Helpful	Not Very Helpful	Not at All Helpful	# Resp.
Written Communication	50%	50%	0%	0%	10
Oral Communication	60%	20%	0%	20%	10
Reading and Comprehension	30%	60%	10%	0%	10
Group Collaboration	22%	56%	11%	11%	9
Critical Anlysis	44%	44%	0%	11%	9
Problem Resolution	13%	63%	13%	13%	8
Use of Mathematics	0%	100%	0%	0%	1
Conducting Research	33%	67%	0%	0%	9
Learning on Your Own	43%	43%	0%	14%	7

			VIU		
Skill Development: How helpful was institution?	Very Helpful	Helpful	Not Very Helpful	Not at All Helpful	# Resp.
Written Communication	37%	51%	9%	4%	326
Oral Communication	30%	57%	10%	2%	333
Reading and Comprehension	33%	53%	12%	2%	325
Group Collaboration	36%	53%	9%	2%	338
Critical Anlysis	46%	47%	5%	1%	337
Problem Resolution	29%	50%	16%	5%	329
Use of Mathematics	25%	46%	23%	7%	224
Conducting Research	36%	47%	14%	4%	324
Learning on Your Own	37%	55%	6%	2%	332

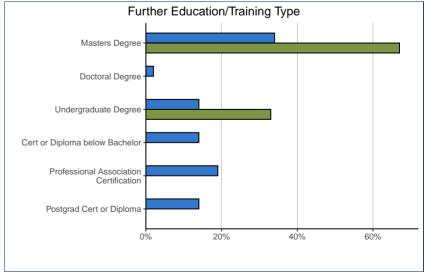



FURTHER EDUCATION

Took further education since 2021 graduation:	23.	23.1302		IU
Yes	3	30%	133	38%
Not currently enrolled	2	20%	59	17%
Currently enrolled full-time	0	0%	42	12%
Currently enrolled part-time	1	10%	30	9%
No	7	70%	214	62%
Total	10	100%	347	100%



Type of Formal Post–Secondary Education:	23.1302		VIU	
Masters Degree	2	67%	45	34%
Doctoral Degree	0	0%	3	2%
Another Undergraduate Degree	1	33%	18	14%
Certificate or Diploma below Bachelor level	0	0%	19	14%
Professional Association Certification	0	0%	25	19%
Postgraduate Certificate or Diploma	0	0%	18	14%
Other	0	0%	4	3%
Total	3	100%	132	100%





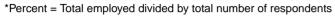
EMPLOYMENT

13

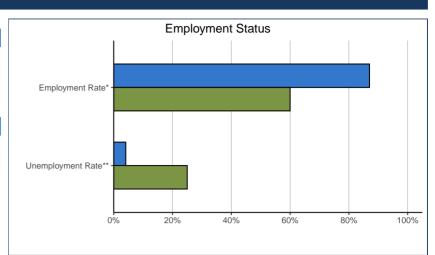
4.1%

25.0%

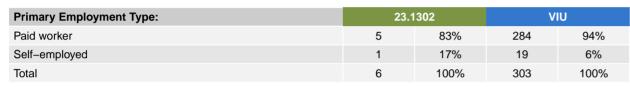
Labour Fource Status:	23.1302		VIU	
In Labour Force (working or seeking work)	8	80%	317	93%
Not in Labour Force	2	20%	25	7%
Total	10	100%	342	100%
Employment:	23.1302		VIU	
Employment Rate*	6	60%	304	87%



^{**}Percent = Total unemployed divided by total number in Labour Force



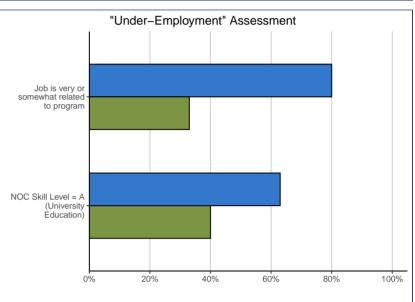
Status of Graduates NOT in Labour Force:	23.1302		VIU	
Attending School FT	0	0%	16	64%
Attending School PT	0	0%	0	0%
Other	2	100%	9	36%
Total NOT in Labour Force	2	100%	25	100%
Total NOT in Labour Force	2	100%	25	100%



Job Characteristics:	23.1302		VIU	
I hold more than one job*	1	17%	64	21%
My main job is full-time (>= 30 hours per week)**	5	83%	255	89%

^{*}Of total Employed

Unemployment Rate**



How related is your main job to your program?	23.1302		VIU	
Very Related	0	0%	175	58%
Somewhat Related	2	33%	66	22%
Not Very Related	2	33%	24	8%
Not at All Related	2	33%	38	13%
Total	6	100%	303	100%

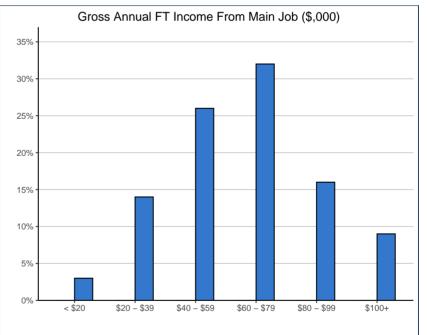
"Under-employment" Assessment:	23.1302		VIU	
Job is very or somewhat related to program	2	33%	241	80%
NOC Skill Level = A (University Education)*	2	40%	180	63%

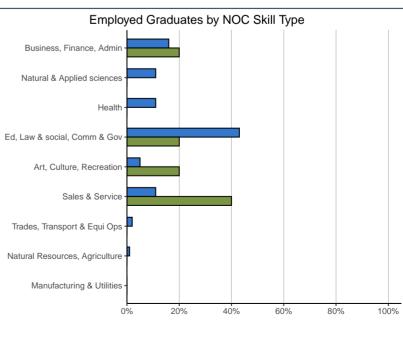
^{*}Of total valid responses

Gross Annual Income from Main Job:*	23.1302		VIU	
Less than \$20,000	~	~	7	3%
\$20,000 to \$39,999	~	~	33	14%
\$40,000 to \$59,999	~	~	62	26%
\$60,000 to \$79,999	~	~	77	32%
\$80,000 to \$99,999	0	0%	37	16%
\$100,000 and Above	0	0%	21	9%
Total	5	100%	237	100%
Median Annual Income (full-time) (\$)	47,263		65,090	
Average Annual Income (full-time) (\$)	48,754		67,832	

*Where data provided

NOC Skill Type of Main Job:	23	23.1302		VIU	
Business, finance & administration	1	20%	46	16%	
Natural & applied sciences & related	0	0%	32	11%	
Health	0	0%	31	11%	
Education, law and social, community & government	1	20%	122	43%	
Art, culture, recreation & sport	1	20%	13	5%	
Sales & service	2	40%	31	11%	
Trades, transport & equipment operators & related	0	0%	6	2%	
Natural resources, agriculture & related production	0	0%	4	1%	
Manufacturing & utilities	0	0%	0	0%	
Total	5	100%	285	100%	





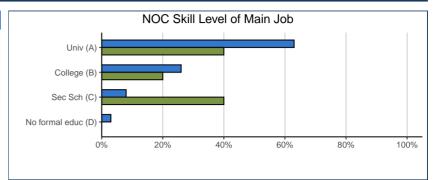
^{**}Of those who provided data on hours/week worked





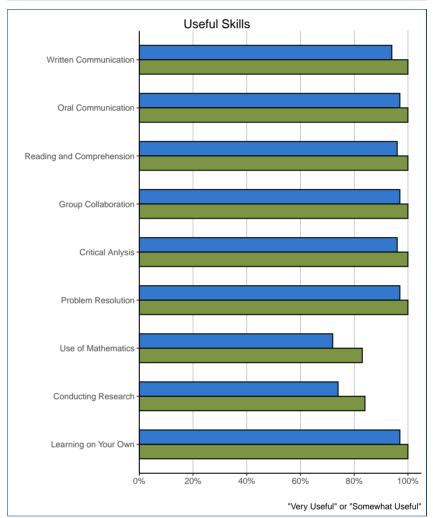
EMPLOYMENT, continued

NOC Skill Level of Main Job:	23.1302		VIU	
A. University education	2	40%	180	63%
B. College education/trade apprenticeship	1	20%	74	26%
C. Secondary school + job-specific training	2	40%	24	8%
D. No formal education	0	0%	8	3%
Total	5	100%	286	100%



	23.1302				
How useful are the following skills and abilities in doing your main job?	Very Useful	Somewhat Useful	Not Very Useful	Not at All Useful	# Resp.
Written Communication	100%	0%	0%	0%	6
Oral Communication	100%	0%	0%	0%	6
Reading and Comprehension	83%	17%	0%	0%	6
Group Collaboration	83%	17%	0%	0%	6
Critical Anlysis	83%	17%	0%	0%	6
Problem Resolution	83%	17%	0%	0%	6
Use of Mathematics	33%	50%	0%	17%	6
Conducting Research	67%	17%	0%	17%	6
Learning on Your Own	67%	33%	0%	0%	6

	VIU				
How useful are the following skills and abilities in doing your main job?	Very Useful	Somewhat Useful	Not Very Useful	Not at All Useful	# Resp.
Written Communication	76%	18%	3%	3%	303
Oral Communication	86%	11%	2%	1%	303
Reading and Comprehension	79%	17%	3%	1%	303
Group Collaboration	83%	14%	2%	1%	303
Critical Anlysis	80%	16%	3%	1%	303
Problem Resolution	86%	11%	2%	1%	303
Use of Mathematics	39%	33%	15%	13%	292
Conducting Research	41%	33%	14%	12%	294
Learning on Your Own	71%	26%	2%	1%	302



Top 10 Full-time Occupations of 23.1302 Graduates:		23.1302		
NOC	NOC Skill Level	Description		% Employed FT in this Occ.**
*				
*				
*				
*				
*				
*				
*				
*				
*				
*				

^{*} Data not displayed where n < 5

^{**} Percentages cited are of those employed

Top 10 Full-time Occupations of VIU Graduates:			VIU
NOC	NOC Skill Level	Description	% Employed FT in this Occ.**
3012	A	Registered nurses and registered psychiatric nurses	8%
4032	Α	Elementary school and kindergarten teachers	7%
4212	В	Social and community service workers	5%
4153	Α	Family, marriage and other related counsellors	4%
403X	Α	Secondary and elementary school teachers and educational counsellors	4%
4031	Α	Secondary school teachers	3%
4152	Α	Social workers	3%
XXXX	0	Unclassified occupations	3%
1221	В	Administrative officers	3%
1111	A	Financial auditors and accountants	2%

^{*} Data not displayed where n < 5

^{**} Percentages cited are of those employed



EDUCATION FINANCING

Funding Sources (3 sources allowed):*	23.1302		VIU	
Personal savings, investments		40%	111	33%
Employment while studying	7	70%	181	53%
Family/Friends	4	40%	160	47%
Personal bank loans	0	0%	27	8%
Government student loans	5	50%	156	46%
Scholarships/Bursaries/Grants	5	50%	121	36%
Other	2	20%	69	20%
Total	10		340	



Financial Debt Incurred to Finance Bac. Ed.:*	23.1302		VIU	
Incurred any form of financial debt	6	67%	190	56%
Incurred government-sponsored student loan debt	5	50%	169	49%

^{*} Percentage of respondents who provided data



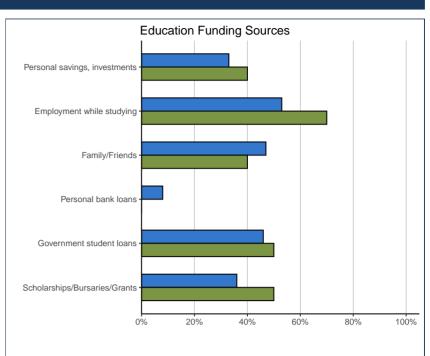
^{*} Includes only cases where financial debt was incurred

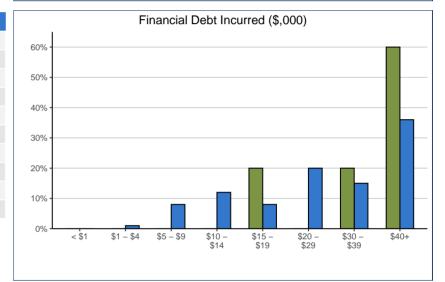


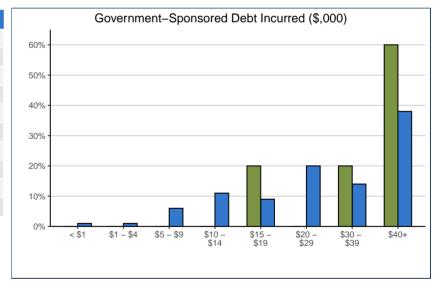
^{*} Includes only cases where government-sponsored debt was incurred

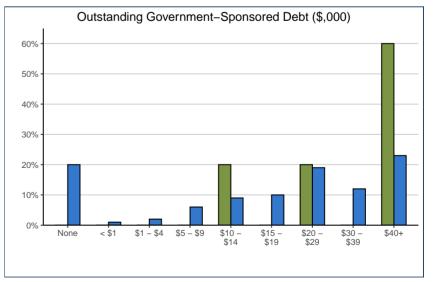


^{*} Includes only cases where government–sponsored debt was incurred, and valid "amount remaining" was provided









^{**} Median amounts shown are based on those who had remaining government student loan debt